# Speaker Access Live and Interactive Sessions



worldmicrobeforum.org | 1

# World Microbe Forum: Helpful Resources

- Meeting Website
- <u>Schedule-at-a-</u> <u>Glance</u>
- <u>Session Formats</u> <u>Definitions</u>
- Program Planner





### **WMF: Session Formats**



Live

- After Chat
- Career Talks
- Meet-the-Expert

VORLD MICROBE FORUM

- Fast Track
- Plenary
- Rapid Fire
- Symposia



## Step 1: <u>Register</u> for the Conference by June 4<sup>th</sup>

#### \*All invited speakers receive complimentary registration\*

This doesn't apply to any type of oral abstract presentation.

#### **World Microbe Forum Registration**

Get matched to the latest science in your field and colleagues you've never met. From new infectious pathogens, like SARS-CoV-2 to the role microbes play in climate change, World Microbe Forum will connect you to cutting-edge science and peers who share your scientific interests. Join us for this vibrant event and take advantage of the low early-bird rates.

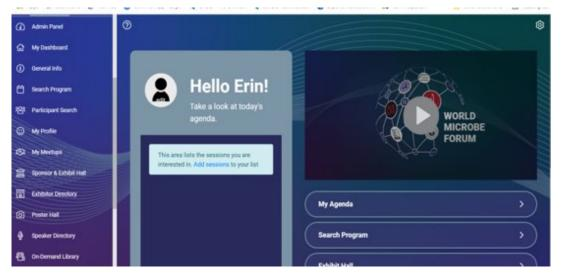




### Step 2: Access the Platform

- You will have access to the platform starting June 14th. Login <u>HERE</u> and begin to familiarize yourself with the platform features
- Set up your profile in the platform. This will allow you to be visible to other participants and will allow them to connect and network with you through the platform's networking features
- Visit the General Information section for resources and tutorial to assist with you in making the most of the World Microbe Forum experience





### Step 3: Save your Zoom panelist link

- Zoom panelist link will be emailed to you the week of June 14th. If you do not receive this email by June 19th, email <u>wmf2021@projection.com</u>. Note, this email will be from Zoom.
- Once you receive the link, manually add to your personal calendar
- Rapid Fire and Fast Track session speaker will NOT receive a Zoom link. You will only need to access the platform to access your session



## Step 4: The day of your session

#### Arrive 30 minutes before your session!

- Click the Zoom via unique panelist link emailed to you that you saved to your calendar. (not applicable for Fast Track and Rapid Fire sessions). An audio-visual tech will be there to greet you.
- Log into conference platform, <u>https://event.worldmicrobeforum.org/login</u>



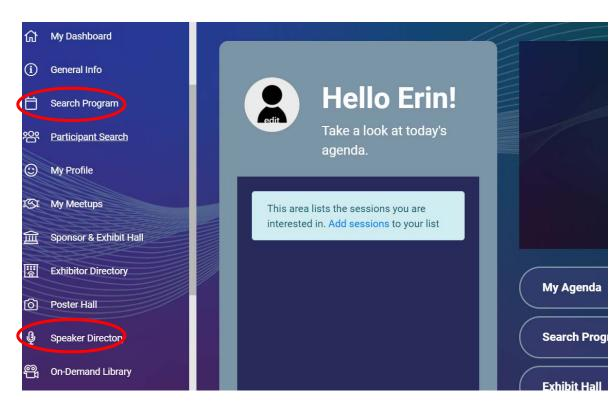
# Step 5: The day of your session

#### Locate your Session

OR

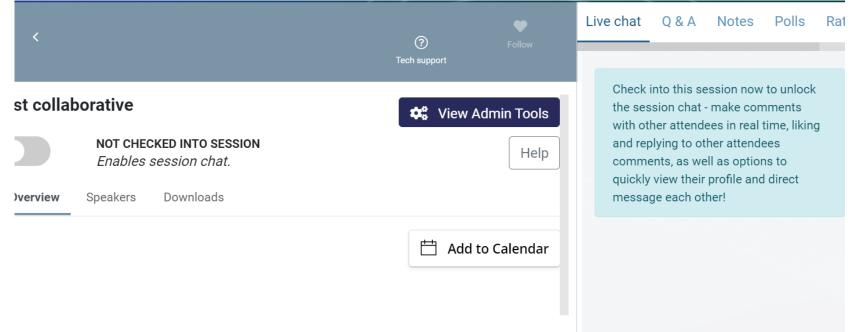
- Once in the site, access your session via Search Program, located under Navigation
- Search your name under Speaker Directory.
  Once there click your name and click the session you are presenting in





### Step 6: Present your Science!

# Once at your session, you will have the option to connect with participants via Live Chat and Q&A.





## Step 6: Present your Science!

**Live Sessions** 

- Utilize the Zoom link to show slides, as well as be on camera and use a microphone to address the meeting attendees.
- To review and answer questions/text chat or run polls, use the virtual meeting platform.



## Step 6: Present Your Science!

#### **Interactive Sessions**

- Symposia and Plenary will have pre-recorded talks playing before their Live Q&A portion
  - During the pre-recorded presentations, use the virtual platform to answer Q&A and text chat
  - Once the pre-recorded portion is complete, you will use your Zoom link to be on camera and talk to attendees, while also using the virtual platform to obtain and answer questions
- Fast Track and Rapid Fires sessions will ONLY use the virtual platform to answer Q&A to text chat with attendees while the presentation is playing. NO Zoom access is needed



### Questions? Contact ASM and FEMS

Via Virtual Meeting Platform

@ the Information Booth or

**Technical Assistance** 



0-24 JUNE 2021 | ONLINE WORLDWIDE

Collaboration

worldmicrobeforum.org